









## THEY CAN'T IGNORE YOU

Inside the Swift Sport, the accent colours cross from red to black. The meter cluster comes with a red tachometer and a dark silver speedometer. A dimpled D-shaped steering wheel and stainless-steel pedals add to the vehicle's ultimate sportiness.

A 4.2-inch colour display in the centre shows the oil temperature and boost gauge graphics. The "Sport" logo is embossed on the semi-bucket seats which provide plenty of lateral support, especially when you're making a high-speed turn.





# AUDIO SYSTEM WITH REVERSE CAMERA

A high-contrast, 7-inch Smartphone
Linkage Display Audio system lets
you connect your mobile phone for
seamless control using Apple Car
Play or Android Auto. The touchscreen
system comes with reverse camera
and allows for hands-free mobile
use and wireless music enjoyment.
Now you can catch up with friends
and listen to your favourite playlist
without taking your eyes off the road.





# BOLD, SHARP AND PASSIONATE DESIGN

The new front grille and bumper is striking and assertive. Dual exhaust pipes convey potent engine performance.



# MAXIMUM 230NM TORQUE FROM 1.4 BOOSTERJET ENGINE

The Swift Sports boasts highly responsive acceleration thanks to the newly installed downsized turbo engine's powerful 230Nm torque. Choose between a smooth shifting six-speed manual transmission or a brisk accelerating six-speed automatic transmission.

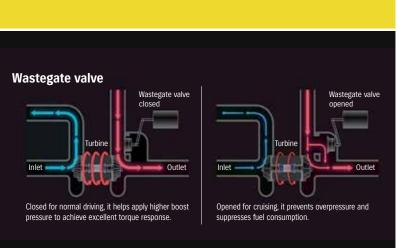




### 1.4 BOOSTERJET ENGINE

The third generation Swift Sport comes with a compact 1.4 BOOSTERJET direct injection turbo engine. The intercooled turbocharger forces pressurised air into cylinders and enables the engine to maximise torque in the low engine rev range, even at 2500rpm.

The wastegate valve controls turbo boost pressure by opening or closing the gate, dramatically quickening response and lowering fuel consumption. The direct injection system further enhances fuel efficiency by optimising control of the amount, timing and pressure of injected fuel. In addition, a short port intake manifold and exhaust manifold with integrated cylinder head, allow for a light, compact engine design and faster acceleration.













# SIX-SPEED MANUAL OR AUTOMATIC TRANSMISSION

The smooth-shifting six-speed manual transmission maximises the performance of the compact turbo engine. Shifting is sporty, with just the right resistance, thanks to short shift strokes and the adoption of a third-gear, double-cone synchroniser. Clutch operation is also enhanced through an optimised engagement point for better control in all driving conditions.

The six-speed automatic transmission with optimised gear ratios enables brisk acceleration and sporty performance. Paddle shifters make shifting quick at your fingertips. Upshifting is prevented directly following accelerator pedal release so the car responds swiftly without knockdown the next time you press the pedal, such as when exiting a corner.



# Like a Boss







THE SWIFT SPORT'S
PEDAL ACTION EVOKES
IMMEDIATE ENGINE
RESPONSE WHILE ITS
STABLE HANDLING
AROUND TIGHT
CORNERS LETS YOU
FEEL AT ONE WITH
THE CAR.



# ULTRALIGHT 970KG KERB WEIGHT & SUPERIOR TORQUE-TO-WEIGHT RATIO

The body of the new Swift Sport is lighter and more rigid for drivers to maintain steering control at any speed. The suspension system has been dramatically enhanced to provide clear feedback regarding road and traction conditions. The braking system too is refined and reinforced to cope with the higher power and speed. Together with chassis and suspension performance, these factors set the tone for a sporty and exhilarating drive.

#### LET'S GO!











#### **HANDLING AND TRACTION**

The Swift Sport's HEARTECT Platform features a high-rigidity frame to enhance collision safety and heighten driving performance, while its light 970kg weight advances driving stability. Monroe® front struts and rear shock absorbers were adopted for the suspension system, while the stabiliser was exclusively adapted for better axle support.

The coil spring tuning strikes an optimal balance between flexibility of movement and high roll stiffness without excessively increasing the compressibility of the spring. All in all, the new Swift strikes an outstanding balance between exhilarating manoeuvrability and road holding performance. 16-inch thin-spoke polished alloy wheels complete the car's sharp styling.

\*Monroe® is a registered trademark of Tenneco Automotive.





#### **BRAKING PERFORMANCE**

With great power comes great responsibility, which is why the new Swift Sport employs 16-inch ventilated front disc brakes and 15-inch solid rear disc brakes to complement ABS and EBD braking technology.





### **SAFETY AND UTILITY**

Suzuki's safety technology supports you in emergency situations, while our convenient utility features provide ample luggage and storage space.



#### **SIX AIRBAGS FOR COLLISION SAFETY**

The new Swift Sport features standard SRS airbags for the driver and front passenger, side airbags that reduce impact on the chest in side collisions, and curtain airbags that reduce impact to the head.

# TOTAL EFFECTIVE CONTROL TECHNOLOGY (TECT) BODY

Thanks to the new-generation platform, the impactabsorbing TECT body has evolved to absorb and disperse the energy of impact away from passengers in the event of an unavoidable collision. Extensive use of high-tensile steel makes the body especially strong and light.

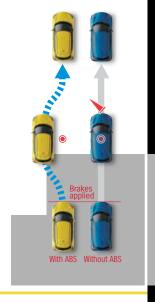
#### **INJURY MITIGATION FOR PEDESTRIANS**

In the unfortunate event of a collision with a pedestrian, impact-absorbing features in the bonnet, cowl top, wiper system and front bumper help minimise pedestrian head and leg injury.



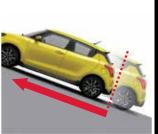


- 1. Impact-absorbing cowl top
- 2. Impact-absorbing wiper system
- 4. Impact-absorbing bonnet
- 3. Impact-absorbing bonnet hinges
- 5. Impact-absorbing bumper









# ANTI-LOCK BRAKING SYSTEM (ABS) WITH ELECTRONIC BRAKE FORCE DISTRIBUTION (EBD) FOR SUPPORTING DRIVER BRAKING\*

ABS is a system that optimally controls braking force by detecting the rotation of each wheel through the use of sensors. It prevents the tyres from locking, which can easily occur in sudden braking or on slippery surfaces, and heightens the driver's ability to avoid obstacles through steering. Furthermore, EBD optimally distributes front and rear braking force to help stop the vehicle in a stable way.

\*ABS is a system that assists the driver during braking. It does not eliminate the need to drive safely, for example by slowing down when approaching a corner.

#### **ESP® (ELECTRONIC STABILITY PROGRAMME)**

If the ESP® detects wheel slipping, for instance, when the driver turns the steering wheel sharply and/or the road is slippery, it automatically effects control over the engine torque and brakes to suppress the wheel slip and help the driver stay in directional control.

#### **HILL HOLD CONTROL\***

When starting the Swift Sport on a slope, hill hold control helps prevent the vehicle from rolling backward by engaging the brakes for up to approximately two seconds after you remove pressure on the brake pedal to depress the accelerator.

\*Available in AT models only.



#### **SPACE TO GROW**

The new Swift
Sport has 60/40
split folding rear
seats to extend
the versatility of
the cabin and even
accommodate very
large loads. Several
compartments are
within reach, and a
USB port near the
smartphone tray is
very practical over
the long run.

#### **MAJOR SPECIFICATIONS**

| Number of doors | 5-door                  |
|-----------------|-------------------------|
| Engine          | Petrol, 1.4ℓ BOOSTERJET |
| Drive system    | 2WD                     |

#### **DIMENSIONS**

| Overall length (mm)           | 3 890 |
|-------------------------------|-------|
| Overall width (mm)            | 1 735 |
| Overall height (mm)           | 1 495 |
| Wheelbase (mm)                | 2 450 |
| Minimum turning radius (m)    | 5.1   |
| Minimum ground clearance (mm) | 120   |

#### **CAPACITIES**

| Seating capacity          |                                   | 5 persons |
|---------------------------|-----------------------------------|-----------|
| Fuel tank capacity        |                                   | 37ℓ       |
| Luggage capacity (litres) | Maximum volume (fixed rear seat)  | 918       |
|                           | Rear seatback folded (VDA method) | 556       |
|                           | Rear seatback raised (VDA method) | 242       |

#### **ENGINE**

| Туре                      | K14C              |
|---------------------------|-------------------|
| Number of cylinders       | 4                 |
| Number of valves          | 16                |
| Piston displacement (cm³) | 1 373             |
| Bore x stroke (mm)        | 73.0 x 82.0       |
| Compression ratio         | 9.9               |
| Maximum output (kW/rpm)   | 103/5 500         |
| Maximum torque (Nm/rpm)   | 230/2 500 - 3 500 |
| Fuel distribution         | Direct injection  |

#### **TRANSMISSION**

| Туре             |                 | 6MT   | 6AT   |
|------------------|-----------------|-------|-------|
| Gear ratio       | 1 <sup>st</sup> | 3.615 | 4.044 |
|                  | 2 <sup>nd</sup> | 2.047 | 2.370 |
|                  | 3 <sup>rd</sup> | 1.518 | 1.555 |
|                  | 4 <sup>th</sup> | 1.156 | 1.159 |
|                  | 5 <sup>th</sup> | 0.918 | 0.851 |
|                  | 6 <sup>th</sup> | 0.794 | 0.672 |
|                  | Reverse         | 3.481 | 3.193 |
| Final gear ratio |                 | 3.944 | 3.683 |

#### **CHASSIS**

| Steering                                      |  | Rack and pinion                   |
|---|--|-----------------------------------|
| Brakes  | Front                                    | Ventilated disc                   |
|   | Rear                                     | Disc                              |
| Suspension                                    | Front                                    | MacPherson strut with coil spring |
|   | Rear                                     | Torsion beam with coil spring     |
| Tyres and wheels tread (mm)                   | Front: 195/50R16 + polished alloy wheels | 1 510                             |
|   | Rear: 195/50R16 + polished alloy wheels  | 1 515                             |
| Spare tyre and wheel (for temporary use only) |  | T135/70R15 + steel wheel          |

#### **WEIGHTS**

| Kerb weight (minimum/with full option) (kg) | 970 | 995 |
|---|-----|-----|
| Gross vehicle weight (kg)                   | 1 4 | .45 |
|   |     |     |
| PERFORMANCE                                 |     |     |
| Maximum speed (km/h)                        | 205 | 205 |
| 0-100km/h (sec)                             | 8.0 | 8.0 |

#### **MAJOR EQUIPMENT**

| GRADE        | SPORT   |
|--------------|---------|
| TRANSMISSION | 6MT/6AT |

#### **EXTERIOR**

| Exclusive front bumper and grille  |  | * |
|------------------------------------|--|---|
| Exclusive rear bumper              |  | * |
| Side under spoiler                 |  | * |
| Rear end spoiler                   |  | * |
| Dual exhaust pipes                 |  | * |
| Black-coloured A and B pillars     |  | * |
| Outside door handles Body coloured |  | * |
| Tailgate opener Electromagnetic    |  | * |

#### **VISIBILITY**

| Headlamps                 | LED projector  | \$ |
|---------------------------|--|----|
| Automatic lamps           |  | *  |
| Rear combination lamps    | LED  | *  |
| Fog lamps                 | Front  | *  |
| Position lamps            | LED  | *  |
| Green-tinted windows      |  | *  |
| Wipers                    | Front: 2 speeds (low, high) + adjustable intermittent + washer | *  |
|                           | Rear: 1 speed + intermittent + washer                          | *  |
| Rear window demister      |  | *  |
| Outside door mirrors      | Body coloured  | *  |
|                           | Electrical adjust  | *  |
|                           | Electrical fold  | *  |
|                           | With built-in turn signal lamp                                 | *  |
| Day/night rearview mirror |  | *  |

#### STEERING AND INSTRUMENT PANEL

| 3-spoke steering wheel | Leather covered     | * |
|------------------------|---------------------|---|
|                        | With audio controls | * |

#### STEERING AND INSTRUMENT PANEL (CONTINUED)

| 3-spoke steering wheel (continued) | With cruise control                            | *               |
|------------------------------------|--|-----------------|
|                                    | With hands-free phone control                  | *               |
|                                    | With paddle shift                              | <b>\$</b> (6AT) |
|                                    | Tilt-adjust                                    | *               |
|                                    | Telescopic-adjust                              | *               |
| Power steering                     |  | *               |
| Tachometer                         |  | *               |
| Information display                | 4.2-inch colour LCD                            | *               |
|                                    | Clock  | *               |
|                                    | Outside temperature gauge                      | *               |
|                                    | Fuel consumption gauge (instantaneous/average) | *               |
|                                    | Gear position indicator                        | <b>\$</b> (6AT) |
|                                    | Driving range                                  | *               |
|                                    | Oil temperature gauge                          | *               |
|                                    | Boost gauge                                    | *               |
|                                    | Average speed                                  | *               |
| Lights-off and key reminder        | Alarm  | *               |
| Driver's seatbelt reminder         | Lamp & alarm                                   | *               |
| Passenger's seatbelt reminder      | Lamp & alarm                                   | *               |
| Door ajar reminder                 | Lamp   | *               |
| Low fuel warning                   | Lamp   | *               |

#### **DRIVING AMENITIES**

| Electric windows          | Front                                 | * |
|---------------------------|---------------------------------------|---|
|                           | Rear                                  | * |
| Central door locking      | Switch on driver's side               | * |
| Remote-control door locks | With hazard lamp answer-back function | * |
| Keyless push start system |                                       | * |
| Air conditioner           | Automatic                             | * |
| Heater                    |                                       | * |
| Pollen filter             |                                       | * |
| Audio                     | Antenna (mounted at rear of roof)     | * |
|                           | Front speakers                        | * |

| GRADE        | SPORT   |
|--------------|---------|
| TRANSMISSION | 6MT/6AT |

#### **DRIVING AMENITIES (CONTINUED)**

| Audio (continued) | Rear speakers  | * |
|-------------------|--|---|
|                   | Front tweeters   | * |
|                   | 7" touchscreen infotainment system with smartphone connectivity and reverse camera | * |
| Cruise control    |  | * |

#### **INTERIOR**

| Cabin lights                 | Front map light (3-position)         | \$             |
|------------------------------|--------------------------------------|----------------|
| Sun visors                   | Driver's side                        | \$             |
|                              | - with ticket holder + vanity mirror | *              |
|                              | Passenger's side                     | \$             |
|                              | - with ticket holder + vanity mirror | *              |
| Assist grips                 | Passenger's side                     | *              |
|                              | Rear x2                              | *              |
| Cup holders                  | Front x2                             | *              |
|                              | Rear x1                              | *              |
| Bottle holders               | Front x2                             | *              |
|                              | Rear x2                              | \$             |
| Centre-lower box             |                                      | \$             |
| Shift knob                   | Piano black with chrome accent       | <b>♦</b> (6AT) |
|                              | Black with satin chrome accent       | <b>♦</b> (6AT) |
| Parking brake release button | Chrome                               | *              |
| USB port and AUX input       | Console box                          | *              |
| 12V accessory socket         | Console box                          | *              |
| Foot rest                    | Driver's side                        | *              |
| Remote fuel lid opener       |                                      | *              |
| Front door trim insert       | Fabric                               | *              |
| Inside door handles          | Chrome                               | *              |
| Storage pockets              | Front doors                          | *              |

#### **SEATS**

| Front seats              | Seat height adjuster (driver's side)    | * |
|--------------------------|---|---|
|                          | Head restraints (Sport integrated type) | * |
|                          | Seatback pocket (passenger's side)      | * |
| Rear seats               | 60:40-split single-fold                 | * |
|                          | Head restraint x3 (separate type)       | * |
| Seat upholstery material | Sport exclusive fabric                  | * |

#### **LUGGAGE AREA**

| Luggage shelf      | * |
|--------------------|---|
| Luggage area light | * |

#### SAFETY, SECURITY, AND ENVIRONMENTAL COMPATIBILITY

| SRS front dual airbags       |  | \$              |
|------------------------------|--|-----------------|
| SRS side airbags             | Front  | *               |
| SRS curtain airbags          |  | *               |
| Pedal release system         | Brake and clutch   | *               |
| Seatbelts                    | Front: 3-point ELR seatbelts with pretensioners and force limiters | *               |
|                              | - with shoulder height adjusters                                   | *               |
|                              | Rear: 3-point ELR seatbelts  | *               |
| ISOFIX child seat anchorages | x2   | *               |
| Child seat tether anchorages | x2   | *               |
| Childproof rear door locks   |  | *               |
| Side impact door beams       |  | *               |
| ABS (with EBD function)      |  | *               |
| ESP®*                        |  | *               |
| Hill hold control            |  | <b>\$</b> (6AT) |
| AT shift lock/key interlock  |  | <b>\$</b> (6AT) |
| DRL (daytime running lights) | LED (integrated in headlamps)                                      | *               |
| High-mount stop lamp         |  | *               |
| Immobiliser                  |  | *               |
| Security alarm               | Door   | \$              |

<sup>\*</sup>ESP is a registered trademark of Daimler AG.



This car exudes confidence. It says I'm in control and I steer my life with the same precise manoeuvrability as I do my car. From sporty drivability all the way to safe, practical performance – the new Swift Sport has your back.





### **EXTERIOR**

1 | Hood decal

Black

Part No. 99230-68R00-101

Grey

Part No. 99230-68R00-102

2 | Side decal

Black

Part No. 99230-68R10-101

Grey

Part No. 99230-68R10-102

3 | Fender decal

Black

Part No. 99230-68R20-101

Grey

Part No. 99230-68R20-102

4 | Pillar decal

Black

Part No. 99230-68R30-101

Grey

Part No. 99230-68R30-102

5 | Door mirror cover

Super Black Pearl (ZMV) right side

Part No. 84718-52R40-ZMV

Super Black Pearl (ZMV) left side

Part No. 84728-52R40-ZMV

Burning Red Pearl Metallic (ZWP) right side

Part No. 84718-52R40-ZWP

Burning Red Pearl Metallic (ZWP) left side

Part No. 84728-52R40-ZWP

Speedy Blue Metallic (ZWG) right side

Part No. 84718-52R40-ZWG

Speedy Blue Metallic (ZWG) left side

Part No. 84728-52R40-ZWG

Premium Silver Metallic (ZNC) right side

Part No. 84718-52R40-ZNC

Premium Silver Metallic (ZNC) left side

Part No. 84728-52R40-ZNC

6 | Gold emblem 'S' front

Part No. 99239-53R10-000

7 | Gold emblem 'SUZUKI' Part No. 99239-53R30-000

8 | Gold emblem 'S' rear Part No. 99239-53R20-000

9 | Gold emblem 'SWIFT' Part No. 99239-53R00-000

10 | Door visor Part No. 99120-53R00-000


11 | Fuel lid cover Part No. 99237-53R00-000

12 | Rear hatch moulding
Chrome
Part No. 990E0-53R22-000

13 Door handle escutcheon Part No. 99126-53R00-000

14 | Valve cap set with S-logo Part No. 990E0-19069-SET





## **INTERIOR**

- 1 | Floor mat set "DLX" Part No. 75901-68RA0-000
- 2 | Door sill guard Part No. 990E0-68R60-000
- 3 | Console box armrest Part No. 9914G-53R10-000
- 4 | Air conditioner filter Part No. 99250-53R00-000



AIIII-FWIZ.3 EIIEGI





- 5 | Cargo tray 1 Part No. 990E0-53R15-000
- 6 | Cargo mat "Sport" <sup>1</sup>
  Part No. 990E0-68R40-000
- 7 | Cargo organizer<sup>1</sup> Part No. 990E0-53R21-000
- 8 | Cargo side panel net Part No. 990E0-53R34-000

<sup>&</sup>lt;sup>1</sup> Vehicle image shows Swift

- 9 | Anti slip inlay Part No. 990E0-53R20-000
- 10 | Convenience/shopping hook Maximum load : 7.5kg Part No. 990E0-62R29-000
- 11 | Cigarette lighter Part No. 39400-59J00-000
- 12 | Ashtray Part No. 89810-86G10-5PK









### **PROTECTION**

1 | Bumper loading edge protection foil <sup>1</sup>

Black

Part No. 990E0-53R57-000

Transparent


Part No. 990E0-53R57-001

- 2 | Inner loading edge protection <sup>1</sup> Part No. 990E0-53R52-000
- 3 | Rear seat protective cover<sup>1</sup> Part No. 990E0-79J44-000
- 4 | Rain sensor Part No. 990E0-65J81-030
- 5 | Parking sensor Rear Part No. 990E0-68P53-020
- <sup>1</sup> Vehicle image shows Swift









## **TRANSPORT**

- 1 | Multi-roof rack <sup>1</sup>
  Own weight: 4.6kg
  Part No. 78901-53R00-000
- 2 | Roof box 12 "Certo 410" - own weight: 14.5kg Part No. 990E0-62R43-000 "Certo 460" - own weight: 17.5kg Part No. 990E0-59J43-000
- 3 | Roof rack storage bag Part No. 990E0-79J91-000
- 4 | Bicycle carrier "Giro AF" 12
  Own weight: 2.9kg
  Part No. 990E0-59J20-000
- 5 | Bicycle carrier "Giro Speed" 12
  Own weight: 2.5kg
  Part No. 990E0-59J21-000
- 6 | Ski carrier "McKinley" 12 Own weight: 2.0kg Part No. 99000-990YT-106
- 7 | Ski carrier "Everest" 12 Own weight: 3.0kg Part No. 99000-990YT-107
- <sup>1</sup> Vehicle image shows Swift
- Only in combination with multi-roof rack 78901-53R00-000. Maximum roof load is 30kg.

## **ASK YOURSELF: AM I READY TO OWN IT?**

This is Style pushing the limits. Its design is unapologetic, its colours bold.









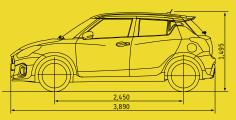


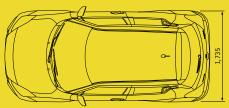












mm



# SUZUKI COMPLETE

Suzuki understands that purchasing a new vehicle is a substantial investment. Our unwavering commitment to customer satisfaction is represented in our 'Suzuki Complete' package, which includes every aspect of after-sales support, with warranty, service plan, and roadside assistance standard.

#### Warranty

All Suzuki models are covered by a comprehensive manufacturer's warranty against any defects for a period of three years or 100 000km. This is supported by a six year body corrosion warranty subject to terms and conditions.

#### Service Plan

The Suzuki Swift Sport model benefits from a 4yr/60 000km service plan. This plan includes the replacement of oil, the oil filter, fuel filter, brake fluid, air filter and accessory belts, but excludes tyres, brakes and other wear-and-tear items.

#### Roadside Assistance

Every new Swift Sport comes with a roadside assistance plan. Some of the benefits offered by this comprehensive package include: battery and locksmith call-out services, mechanical and electrical, breakdown towing (accident towing is optional), emergency medical rescue, vehicle repatriation and a stand-by-you roadside security armed-response service.

All care is taken to ensure the accuracy of this brochure at the time of print approval. Specifications, features, prices and model availability may vary from those specified and may change without notice. Always consult your authorised Suzuki Dealer or refer to www.SuzukiAuto.co.za for the latest details on all models. SUZUKI AUTO South Africa (PTY) Ltd will not be held liable for any loss as a result of reliance on the content of this brochure, whether in negligence or otherwise. Vehicles are shown for illustrative purposes only and may not depict exact specifications. Published July 2019.





SUZUKI AUTO South Africa (PTY) Ltd | Tel: 0861 511 111 | Fax: 011 608 2489 17 Enterprise Close, Linbro Business Park, Marlboro, 2090 PO Box 1995, Kelvin, South Africa, 2054 | www.SuzukiAuto.co.za



